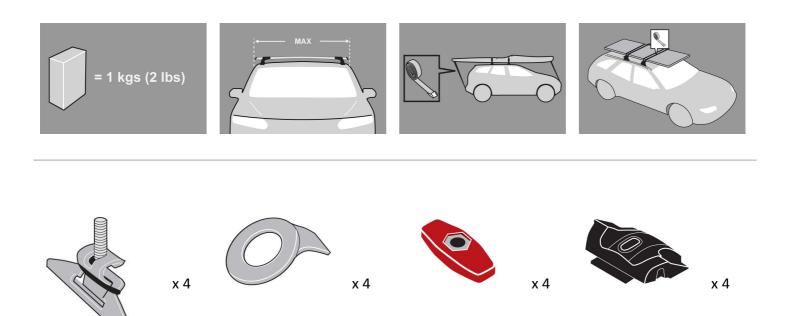


к435w Fitting Kit

EN Fitting Instructions for Basic Carrier





x 4

Revision No: 6F







MAX kgs (lbs) P W/P WHD AU 75 kgs (165 lbs) 75 kgs (165 lbs) NZ 75 kgs (165 lbs) 75 kgs (165 lbs) AU 50 kgs (110 lbs) 50 kgs (110 lbs) AU 50 kgs (110 lbs) 50 kgs (110 lbs) NZ 50 kgs (110 lbs) 50 kgs (110 lbs) AU 50 kgs (110 lbs) 50 kgs (110 lbs) NZ 50 kgs (110 lbs) 50 kgs (110 lbs) NZ 75 kgs (165 lbs) 75 kgs (165 lbs) AU 75 kgs (165 lbs) 75 kgs (165 lbs) AU 50 kgs (110 lbs) 50 kgs (110 lbs) EU 75 kgs (165 lbs) 75 kgs (165 lbs) CN 75 kgs (165 lbs) 75 kgs (165 lbs) EU 75 kgs (165 lbs) 75 kgs (165 lbs) CN 75 kgs (165 lbs) 75 kgs (165 lbs) ΕU 50 kgs (110 lbs) 50 kgs (110 lbs) CN 50 kgs (110 lbs) 50 kgs (110 lbs) EU 50 kgs (110 lbs) 50 kgs (110 lbs) CN 50 kgs (110 lbs) 50 kgs (110 lbs) EU 50 kgs (110 lbs) 50 kgs (110 lbs) CN 50 kgs (110 lbs) 50 kgs (110 lbs) ΕU 75 kgs (165 lbs) 75 kgs (165 lbs) CN 75 kgs (165 lbs) 75 kgs (165 lbs) N7 75 kgs (165 lbs) 75 kgs (165 lbs) EU 75 kgs (165 lbs) 75 kgs (165 lbs) CN 75 kgs (165 lbs) 75 kgs (165 lbs) EU 50 kgs (110 lbs) 50 kgs (110 lbs) CN 50 kgs (110 lbs) 50 kgs (110 lbs) ΖA 50 kgs (110 lbs) 50 kgs (110 lbs) EU 50 kgs (110 lbs) 50 kgs (110 lbs) CN 50 kgs (110 lbs) 50 kgs (110 lbs) ZA 50 kgs (110 lbs) 50 kgs (110 lbs) EU 50 kgs (110 lbs) 50 kgs (110 lbs) CN 50 kgs (110 lbs) 50 kgs (110 lbs)

Holden

Astra, 5dr Hatch Dec 98-Jun 04 Barina SB, 3dr Hatch Apr 94-Mar 01 Barina SB, 5dr Hatch Apr 94-Mar 05 Barina, 3dr Hatch 00-06 Barina, 3dr Hatch 00-06 Barina, 5dr Hatch Jul 93-Jul 05 Calibra, 2dr Coupe 89-97 Calibra, 2dr Coupe 89-97 Zafira, 5dr MPV 99-05 Vauxhall Astra, 5dr Hatch 98-03 Astra, 5dr Hatch 98-03 Calibra, 2dr Coupe 89-97 Calibra, 2dr Coupe 89-97 Corsa C, 3dr Hatch 00-06 Corsa C, 3dr Hatch 00-06 Corsa, 5dr Hatch 93-05 Corsa, 5dr Hatch 93-05 Zafira, 5dr MPV 98-04 Zafira, 5dr MPV 98-04 Opel Astra, 5dr Hatch 98-03 Astra, 5dr Hatch 98-03 Calibra, 2dr Coupe 89-97 Calibra, 2dr Coupe 89-97 Calibra, 2dr Coupe 89-97 Corsa C, 3dr Hatch 00-06 Corsa C, 3dr Hatch 00-06

Corsa, 5dr Hatch 93-05

Corsa, 5dr Hatch 93-05

Corsa, 5dr Hatch 93-05

Zafira, 5dr MPV 98-04

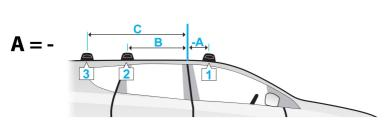
Zafira, 5dr MPV 98-04

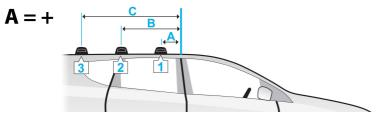
Zafira, 5dr MPV 98-04

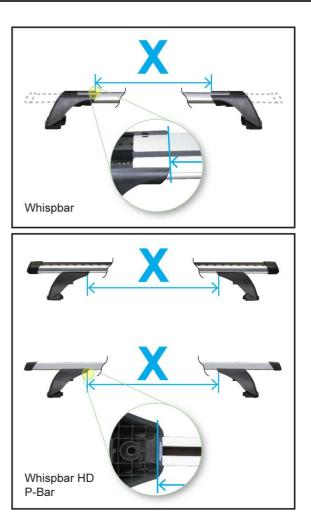
Daewoo

Astra TS, 5dr Hatch Dec 98-Oct 04

Cielo, 3dr Hatch 94-98	EU	50 kgs (110 lbs)	50 kgs (110 lbs)
Cielo, 3dr Hatch 94-98	CN	50 kgs (110 lbs)	50 kgs (110 lbs)
Cielo, 3dr Hatch Sep 95-Jul 98	NZ	50 kgs (110 lbs)	50 kgs (110 lbs)
Cielo, 4dr Sedan 94-98	EU	50 kgs (110 lbs)	50 kgs (110 lbs)
Cielo, 4dr Sedan 94-98	CN	50 kgs (110 lbs)	50 kgs (110 lbs)
Cielo, 4dr Sedan 95-97	ZA	50 kgs (110 lbs)	50 kgs (110 lbs)
Cielo, 4dr Sedan Aug 95-Apr 98	AU	50 kgs (110 lbs)	50 kgs (110 lbs)
Cielo, 5dr Hatch 94-98	EU	50 kgs (110 lbs)	50 kgs (110 lbs)
Cielo, 5dr Hatch 94-98	CN	50 kgs (110 lbs)	50 kgs (110 lbs)
Cielo, 5dr Hatch Aug 95-Apr 98	AU	50 kgs (110 lbs)	50 kgs (110 lbs)
Cielo, 5dr Hatch Sep 95-Jul 98	NZ	50 kgs (110 lbs)	50 kgs (110 lbs)
Le Mans, 4dr Sedan 87-94	EU	50 kgs (110 lbs)	50 kgs (110 lbs)
Le Mans, 4dr Sedan 87-94	CN	50 kgs (110 lbs)	50 kgs (110 lbs)
Le Mans, 5dr Hatch 87-94	EU	50 kgs (110 lbs)	50 kgs (110 lbs)
Le Mans, 5dr Hatch 87-94	CN	50 kgs (110 lbs)	50 kgs (110 lbs)
Pontiac			
Le Mans, 4dr Sedan Sep 87-Mar 93	NZ	50 kgs (110 lbs)	50 kgs (110 lbs)
Land Rover			
Range Rover , 5dr SUV 95-01	ZA	50 kgs (110 lbs)	50 kgs (110 lbs)
Range Rover , 5dr SUV 95-01	EU	50 kgs (110 lbs)	50 kgs (110 lbs)
Range Rover , 5dr SUV 95-01	CN	50 kgs (110 lbs)	50 kgs (110 lbs)
Range Rover , 5dr SUV Jul 95-Dec 02	NZ	50 kgs (110 lbs)	50 kgs (110 lbs)
Range Rover , 5dr SUV May 95-Jul 02	AU	50 kgs (110 lbs)	50 kgs (110 lbs)
Subaru			
Traviq, 5dr MPV 99-05	NZ	50 kgs (110 lbs)	50 kgs (110 lbs)







Astra TS, 5dr Hatch Dec 98-Oct 04 (AU)

Astra, 5dr Hatch 98-03 (EU)

Astra, 5dr Hatch 98-03 (EU)

Astra, 5dr Hatch 98-03 (CN)

Astra, 5dr Hatch 98-03 (CN)

Astra, 5dr Hatch Dec 98-Jun 04 (NZ)

Barina SB, 3dr Hatch Apr 94-Mar 01 (AU)

Barina SB, 5dr Hatch Apr 94-Mar 05 (AU)

Barina, 3dr Hatch 00-06 (NZ)

Barina, 3dr Hatch 00-06 (AU)

Barina, 5dr Hatch Jul 93-Jul 05 (NZ)

Calibra, 2dr Coupe 89-97 (EU)

Calibra, 2dr Coupe 89-97 (NZ)

Calibra, 2dr Coupe 89-97 (NZ)

Calibra, 2dr Coupe 89-97 (AU)

Α	в	С	1	2	3
-140mm -5 -1/2ths"	510mm 20 1/16ths"	-	770mm 30 5/16ths"	775mm 30 1/2ths"	-
-140mm -5 -1/2ths"	510mm 20 1/16ths"	-	770mm 30 5/16ths"	775mm 30 1/2ths"	-
-140mm -5 -1/2ths"	510mm 20 1/16ths"	-	770mm 30 5/16ths"	775mm 30 1/2ths"	-
-140mm -5 -1/2ths"	510mm 20 1/16ths"	-	770mm 30 5/16ths"	775mm 30 1/2ths"	-
-140mm -5 -1/2ths"	510mm 20 1/16ths"	-	770mm 30 5/16ths"	775mm 30 1/2ths"	-
-140mm -5 -1/2ths"	510mm 20 1/16ths"	-	770mm 30 5/16ths"	775mm 30 1/2ths"	-
-	-	-	740mm 29 1/8ths"	730mm 28 3/4ths"	-
245mm 9 5/8ths"	425mm 16 3/4ths"	-	740mm 29 1/8ths"	730mm 28 3/4ths"	-
-400mm -15 -3/4ths"	300mm 11 13/16ths"	-	778mm 30 5/8ths"	753mm 29 5/8ths"	-
-400mm -15 -3/4ths"	300mm 11 13/16ths"	-	778mm 30 5/8ths"	753mm 29 5/8ths"	-
245mm 9 5/8ths"	425mm 16 3/4ths"	-	740mm 29 1/8ths"	730mm 28 3/4ths"	-
-480mm -18 -7/8ths"	110mm 4 5/16ths"	-	780mm 30 11/16ths"	760mm 29 15/16ths"	-
-480mm -18 -7/8ths"	110mm 4 5/16ths"	-	780mm 30 11/16ths"	760mm 29 15/16ths"	-
-480mm -18 -7/8ths"	110mm 4 5/16ths"	-	780mm 30 11/16ths"	760mm 29 15/16ths"	-
-480mm -18 -7/8ths"	110mm 4 5/16ths"	-	780mm 30 11/16ths"	760mm 29 15/16ths"	-

	_	_		_		
Calibra, 2dr Coupe 89-97 (EU)	-480mm -18 -7/8ths"	110mm 4 5/16ths"	-	780mm 30 11/16ths"	760mm 29 15/16ths"	-
Calibra, 2dr Coupe 89-97 (CN)	-480mm -18 -7/8ths"	110mm 4 5/16ths"	-	780mm 30 11/16ths"	760mm 29 15/16ths"	-
Calibra, 2dr Coupe 89-97 (CN)	-480mm -18 -7/8ths"	110mm 4 5/16ths"	-	780mm 30 11/16ths"	760mm 29 15/16ths"	-
Cielo, 3dr Hatch 94-98 (EU)	-	-	-	-	-	
Cielo, 3dr Hatch 94-98 (CN)	-	-	-	-	-	-
Cielo, 3dr Hatch Sep 95-Jul 98 (NZ)	-	-	-	-	-	-
Cielo, 4dr Sedan 94-98 (EU)	-	-	-	-	-	-
Cielo, 4dr Sedan 94-98 (CN)	-	-	-	-	-	-
Cielo, 4dr Sedan 95-97 (ZA)	-	-	-	-	-	-
Cielo, 4dr Sedan Aug 95-Apr 98 (AU)	-	-	-	-	-	-
Cielo, 5dr Hatch 94-98 (EU)	-	-	-	-	-	-
Cielo, 5dr Hatch 94-98 (CN)	-	-	-	-	-	-
Cielo, 5dr Hatch Aug 95-Apr 98 (AU)	-	-	-	-	-	-
Cielo, 5dr Hatch Sep 95-Jul 98 (NZ)	-	-	-	-	-	-
Corsa C, 3dr Hatch 00-06 (EU)	- -400mm	- 300mm	-	- 778mm	- 753mm	-
Corsa C, 3dr Hatch 00-06 (EU)	-15 -3/4ths" -400mm	11 13/16ths" 300mm	-	30 5/8ths" 778mm	29 5/8ths" 753mm	-
Corsa C, 3dr Hatch 00-06 (CN)	-15 -3/4ths" -400mm	11 13/16ths" 300mm	-	30 5/8ths" 778mm	29 5/8ths" 753mm	-
	-15 -3/4ths" -400mm	11 13/16ths" 300mm	-	30 5/8ths"	29 5/8ths"	-
Corsa C, 3dr Hatch 00-06 (CN)	-15 -3/4ths"	11 13/16ths"	-	778mm 30 5/8ths"	753mm 29 5/8ths"	-
Corsa, 5dr Hatch 93-05 (ZA)	245mm 9 5/8ths"	425mm 16 3/4ths"	-	740mm 29 1/8ths"	730mm 28 3/4ths"	-
Corsa, 5dr Hatch 93-05 (EU)	245mm 9 5/8ths"	425mm 16 3/4ths"	-	740mm 29 1/8ths"	730mm 28 3/4ths"	-
Corsa, 5dr Hatch 93-05 (EU)	245mm 9 5/8ths"	425mm 16 3/4ths"	-	740mm 29 1/8ths"	730mm 28 3/4ths"	-
Corsa, 5dr Hatch 93-05 (CN)	245mm 9 5/8ths"	425mm 16 3/4ths"	-	740mm 29 1/8ths"	730mm 28 3/4ths"	-
Corsa, 5dr Hatch 93-05 (CN)	245mm 9 5/8ths"	425mm 16 3/4ths"	-	740mm 29 1/8ths"	730mm 28 3/4ths"	-
Le Mans, 4dr Sedan 87-94 (EU)	-	-	-	-	-	-
Le Mans, 4dr Sedan 87-94 (CN)	-	-	-	-	-	-
Le Mans, 4dr Sedan Sep 87-Mar 93 (NZ)	-	-	-	-	-	-
Le Mans, 5dr Hatch 87-94 (EU)	-	-	-	-	-	-
Le Mans, 5dr Hatch 87-94 (CN)	-	-	-	-	-	-
Range Rover , 5dr SUV 95-01 (ZA)	-320mm -12 -5/8ths"	375mm 14 3/4ths"	1065mm 41 15/16ths"	940mm 37"	940mm 37"	925mm 36 7/16ths"
Range Rover , 5dr SUV 95-01 (EU)	-320mm -12 -5/8ths"	375mm 14 3/4ths"	1065mm 41 15/16ths"	940mm 37"	940mm 37"	925mm 36 7/16ths"
Range Rover , 5dr SUV 95-01 (CN)	-320mm -12 -5/8ths"	375mm 14 3/4ths"	1065mm 41 15/16ths"	940mm 37"	940mm 37"	925mm 36 7/16ths"
Range Rover , 5dr SUV Jul 95-Dec 02 (NZ)	-320mm -12 -5/8ths"	375mm 14 3/4ths"	1065mm 41 15/16ths"	940mm 37"	940mm 37"	925mm 36 7/16ths"
Range Rover , 5dr SUV May 95-Jul 02 (AU)	-320mm -12 -5/8ths"	375mm 14 3/4ths"	1065mm 41 15/16ths"	940mm 37"	940mm 37"	925mm 36 7/16ths"
Traviq, 5dr MPV 99-05 (NZ)	-20mm 0 -13/16ths"	780mm 30 11/16ths"	-	795mm 31 5/16ths"	765mm 30 1/8ths"	-
Zafira, 5dr MPV 98-04 (ZA)	-20mm	780mm	-	795mm	765mm	-
		_				

	0 -13/16ths"	30 11/16ths"	-	31 5/16ths"	30 1/8ths"	-
Zafira, 5dr MPV 98-04 (EU)	-20mm	780mm	-	795mm	765mm	-
	0 -13/16ths"	30 11/16ths"	-	31 5/16ths"	30 1/8ths"	-
Zafira, 5dr MPV 98-04 (EU)	-20mm	780mm	-	795mm	765mm	-
	0 -13/16ths"	30 11/16ths"	-	31 5/16ths"	30 1/8ths"	-
Zafira, 5dr MPV 98-04 (CN)	-20mm	780mm	-	795mm	765mm	-
	0 -13/16ths"	30 11/16ths"	-	31 5/16ths"	30 1/8ths"	-
Zafira, 5dr MPV 98-04 (CN)	-20mm	780mm	-	795mm	765mm	-
	0 -13/16ths"	30 11/16ths"	-	31 5/16ths"	30 1/8ths"	-
Zafira, 5dr MPV 99-05 (AU)	-20mm	780mm	-	795mm	765mm	-
	0 -13/16ths"	30 11/16ths"	-	31 5/16ths"	30 1/8ths"	-

First Time Installation



• Remove parts from inside the package and check. Contact your dealer if any parts are missing or damaged.

- This kit fits type A, B, C and D.
- These instructions show type A crossbar fitted. They also apply to type B, C and D.





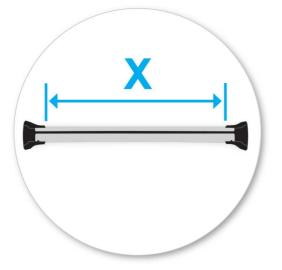
• Use keys to remove covers.



Use hex screwdriver to reverse adjusting screw 10 turns.



- Press adjusting screw and pull crossbar legs out. Refer to the crossbar instructions for crossbar adjustment method.
- Ensure each end of the crossbar is adjusted equally.




- Set bars to length (revert to rear of these instructions).
- Please check the front of this manual for information relating specifically to your vehicle.

8



• Tighten adjusting screw to 5 Nm (3.7 ft lb) hand tight.



 Remove plastic clamp block by gripping bar leg with fingers and push firmly with thumbs until clamp block drops out behind leg.


- Select plastic internal block (from fitting kit) and insert into foot.
 - Repeat for all legs.





- Fit rubber pads (supplied with fitting kit) to foot. Pad may vary in shape to that shown.
- Make sure the pad fits into the holes underneath the foot.

• Open fixed point cover by sliding with downwards pressure.






• Assemble as shown.



- Locate clamp onto seam flange as shown (hook outboard, blade inboard).
- Ensure hook is engaged under flange return and clamp blade is behind the flange.
- Repeat for all four positions.



- Place crossbar foot over clamp.
- Fixed-point opening should be covered by the pad.



- Place washer over clamp thread as shown.
- Ensure that tab is inserted into clamp block.



- Place one hand on the leg and apply downward pressure.
- Tighten the plastic knob.

- Ensure the plastic knob is in the position shown when fully tightened.
- Repeat for all legs.





- Check crossbar is securely attached to the vehicle.
- Use keys to fit and lock covers

12

CAUTION: Recheck all fasteners immediately after a load is applied to the crossbars. Regularly check screws are tight.

Maintenance

- Clean the car roof and surfaces of the product that will be in contact with the car roof.
- Follow the fitting instructions for fitting the product to your vehicle. Make sure all steps are carried out in order.
- Set crossbars a minimum distance of 700mm (27 1/2") apart where no other distance is specified in the fitting instructions. This is especially important when carrying long loads.
- Check unit is securely attached whenever you refit it to the vehicle. If the unit feels loose, refer to the fitting instructions and readjust.
- Some glass/panoramic roofs and radio antennae may not be able to be used when the product is fitted.
- Do not modify this product.
- Refer to the maximum permitted load capacity specified in the fitting instructions. Do not exceed the vehicle manufacturers roof load rating if it is lower than the maximum load capacity specified in the fitting instructions.
- Loads should not overhang the sides of the product and be evenly distributed with the lowest possible centre of gravity.
- Long loads should be secured with nonelastic straps to the front and rear of the vehicle.
- Objects with pointed ends (e.g. ski poles) should be carried with the pointed ends to the rear of the vehicle.
- Remove all loose or removable objects from the load prior to loading.
- Make sure all loads are securely fastened with non-elastic straps. Check regularly during longer journeys.
- A loaded roof rack system can alter the performance of your vehicle. Be especially aware of the effects of side winds, changing of direction, and braking performance. Avoid rapid acceleration and deceleration. Drive carefully.
- Note that the total height of the vehicle increases when upright loads are carried.
- Products should be locked during transport if they have locks fitted.

14

- Check and replace worn out or defective parts.
- Keep the product clean and maintained.
- Never drive into a car wash with the roof rack system fitted.
- Lubricate locks and adjusting screws at regular intervals.
- Remove the products from the vehicle when not in use. Make sure all loose parts are stored safely.
- Yakima Australia Pty Ltd 17 Hinkler Court Brendale QLD 4500 AUSTRALIA

www.whispbar.com www.whispbar.com.au www.whispbar.co.nz www.whispbar.co.uk www.whispbar.co.za www.whispbar.eu www.whispbar.ca

WARRANTY & DISCLAIMER

Yakima Australia Pty Ltd ABN 58 154 440 221 17 Hinkler Court, Brendale QLD 4500 Tel: 0800 4776 722 (NZ) or 1800 143 548 (AU) Email: warranty@yakima.co.nz or warranty@yakima.com.au

- 1. Where the product is supplied to the customer for other than business purposes within the meaning of section 43 of the New Zealand Consumer Guarantees Act 1993, the provisions of that Act shall apply. It is important that anyone who fits or uses this product does so in accordance with the manufacturer's instructions.
- 2. Where the product is supplied to the customer for business purposes within the meaning of section 43 of the New Zealand Consumer Guarantees Act 1993, the provisions of that Act and all other representations or terms (including any conditions or warranty expressed or implied by law, statute or otherwise) not expressly included in this leaflet are hereby expressly excluded shall have no effect and the clauses (a) and (b) shall apply.
- 3. Subject to the **Additional Information (Australia)**, where the product is supplied and purchased in Australia, the following shall apply:
- a. THE SUPPLIER WARRANTS the product to be free from defects in materials and/or workmanship for a limited lifetime from the date of original purchase (the warranty period). Proof of purchase is required. Subject to the limitations and exclusions set out below, the Supplier hereby agrees to remedy any defects in materials or workmanship becoming apparent during the warranty period, by replacing or repairing any defective product or component (at its option) free of charge to the purchaser in respect of replacement parts or labour. Any defective product or component must be notified and where practicable, returned at the purchaser's expense to the Supplier immediately upon discovery of the alleged defect and no attempt made on the part of the purchaser to repair it.
- b. EXCEPTIONS, EXCLUSIONS AND LIMITATIONS TO WARRANTY. The product and/or its components must be fitted/assembled <u>and</u> <u>loaded</u> in accordance with the Supplier's written instructions <u>and any requirements set out in the car's owner manual</u>. This warranty does not cover defects, loss or damage resulting from circumstances beyond the Supplier's control including, but not limited to misuse, overloading, or failure to assemble and/or fit the product or component in accordance with the Supplier's written instructions. Nor does the warranty cover defects, loss or damage resulting from accidents, unlawful use of the vehicle or defects/inconsistencies in the vehicle on which the product or component is fitted. Liability for direct, indirect, special, punitive, incidental, exemplary, contractual or consequential damage or loss arising from defects, faulty materials or design omissions or negligence or workmanship in the product or its components is hereby expressly excluded subject to the following. Certain Commonwealth legislation, including the Competition and Consumer Act 2010 (Cth), and other State and Territorial legislation confers upon purchasers rights which cannot be excluded from or be restricted or modified by contract. Any conditions, guarantees and/or warranties implied by law and incapable of exclusion are deemed to be expressly incorporated herein. Nothing herein contained is intended nor shall be permitted to be inconsistent with any such conditions, guarantees and/or warranties. To the extent permitted by legislation all conditions, guarantees and/or warranties such as implied warranties which are capable of exclusion are hereby expressly excluded and negatived.

ADDITIONAL INFORMATION (AUSTRALIA)

This information should be read in conjunction with clauses (a) and (b).

IMPORTANT LEGAL NOTICE

Our goods come with guarantees that cannot be excluded under the Australian Consumer Law. You are entitled to a replacement or refund for a major failure and for compensation for any other reasonably foreseeable loss or damage. You are also entitled to have the goods repaired or replaced if the goods fail to be of acceptable quality and the failure does not amount to a major failure.

This warranty does not change or take away your rights under the Australian Consumer Law. Your right to claim under this policy for the benefits covered is in addition to other rights and remedies you have under the law in relation to the product.

Where you become aware of defects in materials or of workmanship, and wish to make a claim under this warranty you must do the following for the warranty to be honoured by your Whispbar dealer or Yakima Australia Pty Ltd ABN 58 154 440 221 (Yakima):

- 1. Make a claim as soon as practicable by contacting the Whispbar dealer from whom you purchased the product, who will give you instructions on how to proceed.
- 2. If you are unable to contact the Whispbar dealer, or the dealer is not able to remedy the defect, you should contact Yakima as soon as practicable at:

Call: 0800 4776 722 (NZ) or 1800 143 548 (AU) Email: warranty@yakima.co.nz or warranty@yakima.com.au

Alternately, you can write to Yakima at 17 Hinkler Court, Brendale QLD Australia 4500 in order to make a claim under your warranty.

- 3. Upon contacting Yakima directly, you should explain as fully as possible the defect. A Yakima representative will provide you with appropriate instructions for returning the product together with a copy of the original purchase invoice or receipt to Yakima.
- 4. The costs and expenses associated with making a claim under your warranty including the costs of complying with those instructions and of returning the product to Yakima or the Whispbar dealer will be borne by you.

Following receipt of the product and purchase invoice or receipt, Yakima or the Whispbar dealer must inspect the product to determine whether the claim falls within the warranty. If:

4.1 the claim falls within the warranty, Yakima will remedy any defects in materials or workmanship becoming apparent during the warranty period, by replacing or repairing any defective product or component (at its option) free of charge to the purchaser in respect of replacement parts or labour.

4.2 the claim does not fall within the warranty, Yakima will return the product to you at your expense.