

Item	Component Name	Qty	Part No.
1	M6 Channel Nut	2	N002
2	Pioneer Leg Height Spacer	2	M858
3	M6x35 Socket HD Cap Screw	2	B218
4	Instruction	1	R1001

*Note:

RLT600 Parts as seperate.

Fix the Quick Mount Spacer to the Leg using the hardware in the leg kit. The bolts found in the spacer kit will replace the original in the leg kit.

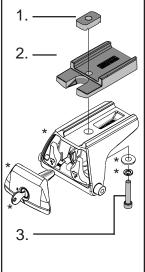
Tools Required:

5mm Allen Key



Issue: 01

Document No: R1001



Prepared: Kayle Everett

INO-RACK

Item	Component Name	Qty	Part No.
1	M6 Channel Nut	2	N002
2	Pioneer Leg Height Spacer	2	M858
3	M6x35 Socket HD Cap Screw	2	B218
4	Instruction	1	R1001

*Note:

RLT600 Parts as seperate.

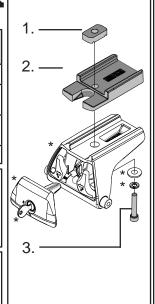
Fix the Quick Mount Spacer to the Leg using the hardware in the leg kit. The bolts found in the spacer kit will replace the original in the

Tools Required:

5mm Allen Key



Document No: R1001 Issue: 01



Prepared: Kayle Everett

Item	Component Name	Qty	Part No.
1	M6 Channel Nut	2	N002
2	Pioneer Leg Height Spacer	2	M858
3	M6x35 Socket HD Cap Screw	2	B218
4	Instruction	1	R1001

*Note:

RLT600 Parts as seperate.

Fix the Quick Mount Spacer to the Leg using the hardware in the leg kit. The bolts found in the spacer kit will replace the original in the

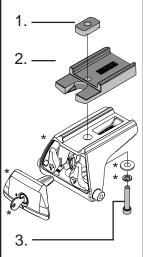
Tools Required:

5mm Allen Key



Issue: 01

Document No: R1001



Prepared: Kayle Everett

10-rack

Item	Component Name	Qty	Part No.
1	M6 Channel Nut	2	N002
2	Pioneer Leg Height Spacer	2	M858
3	M6x35 Socket HD Cap Screw	2	B218
4	Instruction	1	R1001

RLT600 Parts as seperate.

QMPS10

Spacer

Cap Screw Instruction

RLT600 Parts as seperate.

Fix the Quick Mount Spacer to the Leg using the hardware in the leg kit. The bolts found in the spacer kit will replace the original in the leg kit.

Tools Required:

5mm Allen Key

Item



Qty

Part

No.

N002 M858

B218

R1001

Issue: 01 Document No: R1001

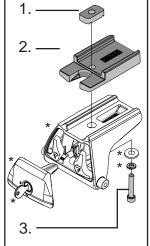
Component Name

M6 Channel Nut

Pioneer Leg Height

M6x35 Socket HD

RHINO-RACK



Prepared: Kayle Everett

Item	Component Name	Qty	Part No.
1	M6 Channel Nut	2	N002
2	Pioneer Leg Height Spacer	2	M858
3	M6x35 Socket HD Cap Screw	2	B218
4	Instruction	1	R1001

RLT600 Parts as seperate.

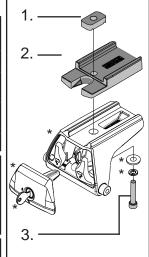
Fix the Quick Mount Spacer to the Leg using the hardware in the leg kit. The bolts found in the spacer kit will replace the original in the leg kit.

Tools Required:

5mm Allen Key



Issue: 01 Document No: R1001



Prepared: Kayle Everett

Tools Required:

leg kit.

5mm Allen Key

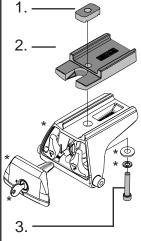


Issue: 01 Document No: R1001

Fix the Quick Mount Spacer to the Leg using

the hardware in the leg kit. The bolts found in

the spacer kit will replace the original in the



Prepared: Kayle Everett